

# Preparing For Exams Summer 2025





### Thursday 17th October Year 11 Mychoice@16 DDM





- Study Skills delivered by Anglia Ruskin University
- Employability Skills delivered by the Dept of Work & Pensions
- Apprenticeships what are they delivered by AIM Apprenticeships
- University Life delivered by Anglia Ruskin University
- Making Applications/MyChoice@16/Personal Statements last in school time to complete these tasks. Applications have to be ready by the 8<sup>th</sup> December 2023 and will need to be completed at home if not today.





# Maths & English

- English and Maths pay
- They help you communicate with and understand the world around you
- It's good for your health
- You're more likely to get into higher and further education





#### **This Evening:**

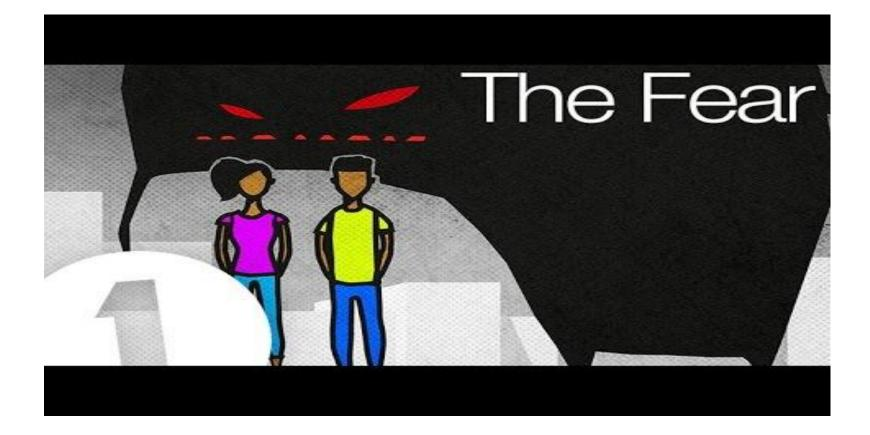
To do well at the end of Year 11, you need to get to the end – it's ok and normal to feel anxious!

What does it look like in core subjects?

Lessons learnt from Year 10 Mocks

**Tips and Advice** 





# Managing Exam Anxiety

A brief guide of how to get through in one piece

#### Witchford W Village College What is Anxiety?



- Fear/unease/worry
- We have anxiety mostly about things we feel we cannot control
- Anxiety has a purpose it is natural to experience it. It's normal to have anxiety before an exam. Anxiety is an important part of life. We're not going to get rid of anxiety, but we can learn manage it
- When we become anxious our body produces adrenaline and cortisol. These shut down other bodily functions to re-direct the energy to the muscles of the brain.
- Anxiety can lead to a physical response e.g. tummy ache and cramps, constipation/diarrhoea, feeling sick, dry mouth, sweaty palms, increased heart rate, trouble sleeping.
- But happy chemicals like endorphins and dopamine improve our memory and performance.
- Smile before we go in and eat a little bit of something sugary that will help lessen those symptoms of anxiety
- Think positively you can do this

### Key points about Anxiety









THE MORE WE CHALLENGE OURSELVES, THE BETTER OUR ABILITY TO MANAGE ANXIETY AS ADULTS WE HAVE A LARGE PART TO PLAY IN MINIMISING STUDENTS' ANXIETY. WE MUST SET A POSITIVE, CALM EXAMPLE.

#### INCREASED CATASTROPHISING INCREASES ANXIETY.

WE CAN ALL PROVIDE STUDENTS WITH TECHNIQUES TO MANAGE ANXIETY.





### What we can do

- Acknowledge the anxiety and listen to the student's concerns, give them a chance to talk about it. They are learning to become adults.
- Use positive language and motivation it's an exciting time with the opportunity to show and prove everything you know and your knowledge. Keep calm and avoid catastrophising
- Boost their self-esteem
- Discuss all post exam options Keep things in perspective. If one path doesn't work, there are always other routes
- Give positive support let your children know they are loved whatever the outcome tell them, don't assume they know.
- Think about the messages you are sending; be positive, avoid comparisons with siblings, dilute pressure, be supportive.
- Encourage healthy life balances students must work and must do some exercise, see their friends/social activities
- Wide range of revision styles and tips. Discuss revision with them and offer help.
- Keep several copies of their exam timetable in case they lose theirs. Put one on the fridge.
- Feed them. On exam day make sure they wake up on time and provide breakfast
- Get them to rest/go to bed in good time
- Keep interruptions to a minimum

#### Witchford Village College

### Strategies

- Breathing techniques: Box breathing
- <u>https://www.youtube.com/watch?v=tEmt1Znux58</u>
- Happy places: Imagine a comfortable, happy space e.g., sun drenched beach, watching a favourite film, going on a long walk, eating cake. When you feel overwhelmed take yourself to that place.
- **Post It Note Parade:** Write down your worries on a note and put those in a jar
- https://www.youtube.com/watch?v=DwhB1gFRrK
- Seven tips to Managing Exam Anxiety
- https://www.youtube.com/watch?v=FyBdA61GmJ0

## How to revise for English




#### Exam Dates

Thursday 7th November: English Language Paper 1 Monday 11th November: English Literature Paper 1

#### **Resources Available**

- Before half term, all students will be given a Language paper and a Literature Paper. We highly recommend timed responses!
- All students will be given a Jekyll and Hyde quotation bank to support them in learning quotations. Students already have 'An Inspector Calls' key moment booklet.
- Homework <u>is revision</u>. Every week students need to show evidence of their revision by posting it on Teams. This can take different forms.

#### Recommended resources



- Lightbulb revision guides for Jekyll and Hyde and Romeo and Juliet.
- Flashcards
- Past papers on the AQA and OCR website
  - OCR: Literature
  - AQA: Language



'You can't really revise for Language'



'You can just wing Language'



'There's nothing really at home I can be doing to prepare for the Language papers'.

### Ok...how can I revise for Language then?

#### 1. Know the requirements of each question.

There are 5 questions in each paper: 4 reading, 1 writing.

In order to give yourself the best chance of being successful, it is important you know the requirements of each question/you are aware of the mark scheme.

Language is very methodical and you can be quite formulaic – there are no surprises! Let me give you an example.

#### Language 1, Question 2.

#### 0 2

Look in detail at this extract, from lines 9 to 15 of the source:

Mr Fisher remembered a time – surely, not so long ago – when books were golden, when imaginations soared, when the world was filled with stories which ran like gazelles and pounced like tigers and exploded like rockets, illuminating minds and hearts. He had seen it happen; had seen whole classes swept away in the fever. In those days, there were heroes; there were dragons and dinosaurs; there were space adventurers and soldiers of fortune and giant apes. In those days, thought Mr Fisher, we dreamed in colour, though films were in black and white, and good always triumphed in the end.

> How does the writer use language here to convey Mr Fisher's views on books and stories of the past?

You could include the writer's choice of:

- words and phrases
- language features and techniques
- sentence forms.

[8 marks]

For Q2 of Language Paper 1, students will always be asked to explore how the writer has used language to shape meaning.

They will always be given a section of the text to look at.

- They will always be expected to pick the best quotations from the text.
- They will always be expected to use subject specific terminology
- They will always be expected to explore the effect (suggests/implies/creates a sense of)

### Ok...how can I revise for Language then?

2. Spend time considering the creative writing questions

Lang 1: write a description or a story Lang 2: write a piece of viewpoint writing.

- Write skeleton plans so you have experience in knowing where your creative piece is heading.
- Find images online and use them as a creative writing stimulus.
- Take advantages of the structures you have been provided with in lessons.
- Know the mark scheme. The mark scheme is divided into two sections: content and organisation and technical accuracy.

### Ok...how can I revise for Language then?

#### **3. Complete practice papers**

Now you've got the knowledge you need, you need to apply it! Teachers are more than happy to mark any responses students might complete in their revision time.

#### Timings

Timings are *tight* in this paper!



Students need to keep an eye on the clock – a minute a mark. Timed responses at home would also support with this.

### A final word on Language...

Attempt <u>all</u> questions

As a teacher, opening the exam paper and finding an empty script, is <u>so</u> sad.



It offers us no space to provide feedback, and students miss many marks.

It is better to attempt the question (even if you're unsure what to do) than not at all!

Some students ran out of steam and then didn't answer Q5 – the whopping 40 marker! Answering this question is absolutely vital to getting a grade.

#### Ok...how can I ace Language then?

To conclude...

#### Have a game plan and go into the exam with confidence.

Take advantage of the lack of 'unknowns'



1) Answer the correct question.

Students need to turn the pages, until they find the texts we have studied in class!



#### **Literature Paper 1:**

- An Inspector Calls
- Jekyll and Hyde

#### **Literature Paper 2:**

- Romeo and Juliet
- Conflict poetry

#### 2) Know your texts

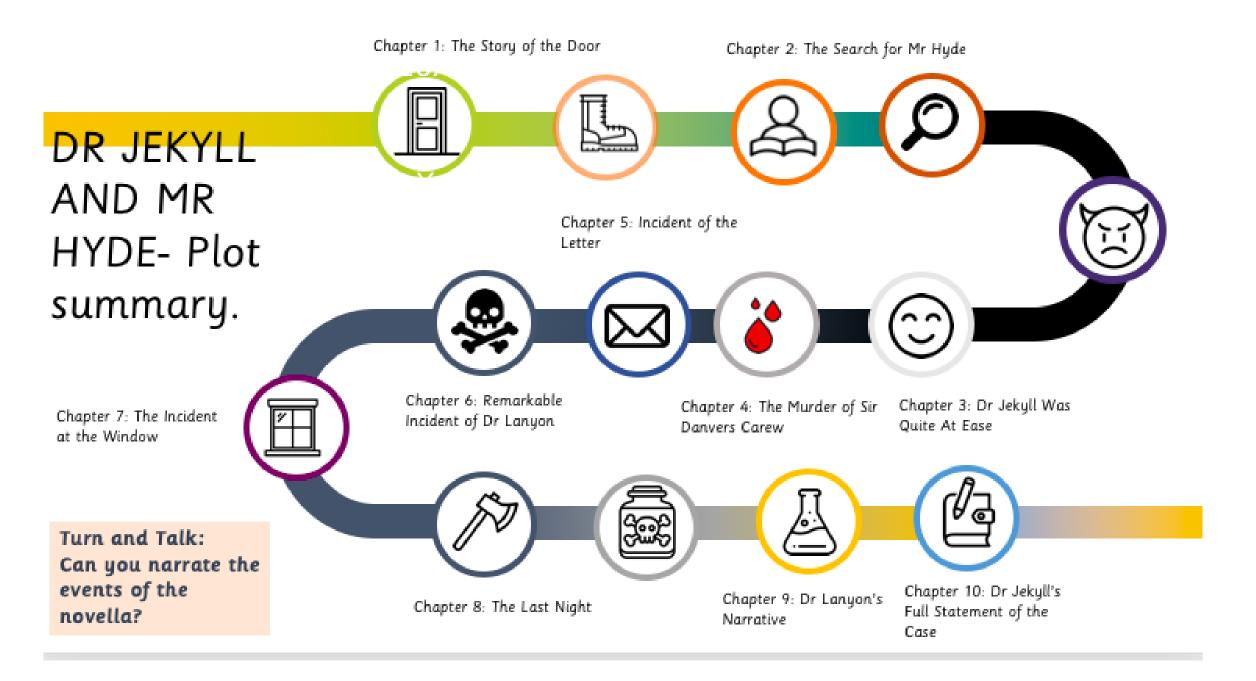
**Re-read the texts** 

Mr Utterson learns that Hyde 'trampled calmly' on a young girl

Mr Utterson seeks out Mr Hyde.

- Create a timeline of key plot points.
- Then, make one using only symbols to represent each key moment.
- Cover it up and try to recreate from memory.

Dr Jekyll is having a dinner party and Utterson approaches him about the will



#### 3) View the homework as revision.



Homework <u>is</u> revision. It guides students towards revising and consolidating content.

The impact is clear: students who do their homework are better equipped with the knowledge to be able to access the questions.

#### 4) Learn quotations



The extract-based questions offer an extract as a springboard. Ultimately, students are required to also <u>analyse elsewhere</u>. If they do not have references, or quotations from elsewhere, their mark is capped.

Use the quotation banks given, make Kahoots, write flashcards...

5) Zoom in on quotations



Once quotations are written down, students need to explore the effect of words/techniques within the quote, linking their ideas to their argument.

This suggests... This implies...

This creates a sense of...

This highlights...

## Apply, Apply, Apply

- Most Literature essay questions will be on a character or theme.
- They will loosely follow this structure: How does [insert writer's name here] present [insert character/theme here] in the text?
- You can generate essay titles using this skeleton. For example:
- How does Shakespeare present love in 'Romeo and Juliet'?
- How does Stevenson present duality in 'Jekyll and Hyde'?
- How does [poet] present internal conflict in \_\_\_\_?
- <u>\*Remember</u>, some questions will give you an extract/text to use. For extract-based questions, you can choose any page in the text at random and base a question on this, or ask your teacher for a suggested section.

### What's coming up?

- November mocks: Jekyll and Hyde/An Inspector Calls and Language Paper 1.
- Speaking and Listening Assessment (and Language Paper 2 revision!)
- By January, all new content will be completed so revision will begin!
- February mocks: Romeo and Juliet/Poetry and Language Paper 2.
- February May: Revision

#### What can parents do to support?

- Discuss the texts/quiz quotations with students
- Ensure they have their homework booklets, and other revision resources
- Little and often revision chunks
- Timed responses
- Get in touch if you have any questions I am so happy to help!
- Re-read the literature texts with them you could even buy the audio and listen to it in the car!
- If an intervention is on their timetable, encourage them to go!



### **Maths**

- What to expect
- The workbook and homework schedule
- How to revise

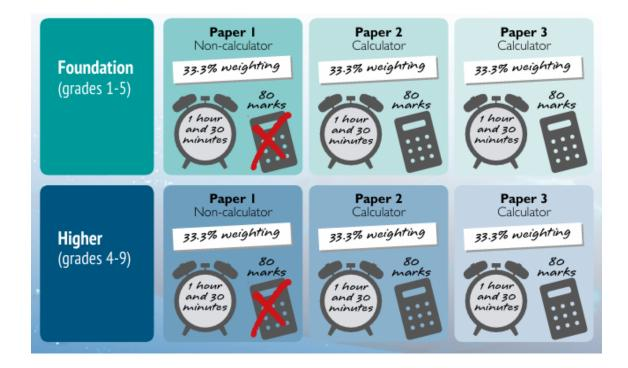




**GCSE** Maths

Consists of 3 papers.

Paper 1 – Non-Calculator – 1hr 30mins Paper 2 – Calculator – 1hr 30mins Paper 3 – Calculator – 1hr 30mins



Each paper is out of 80 marks, your overall score out of the 3 papers (240 marks) will determine your grade.





#### Mock Exams

Paper 1 (non-calc) - Thursday 7th November (pm) Paper 2 (Calculator) – Tuesday 12th November (pm) Paper 3 (Calculator) – Tuesday 19th November (am)

Please note there are certain topics which will not have been covered in class yet – these will be shared with you.

We don't recommend revising for these too soon, instead those questions will be swapped out for a different topic of similar difficulty but already covered in the SoL.



#### Equipment

Clear pencil case Casio fx-85gt Scientific Calculator Black Pen x 2 Pencil Ruler Rubber Compass Protractor

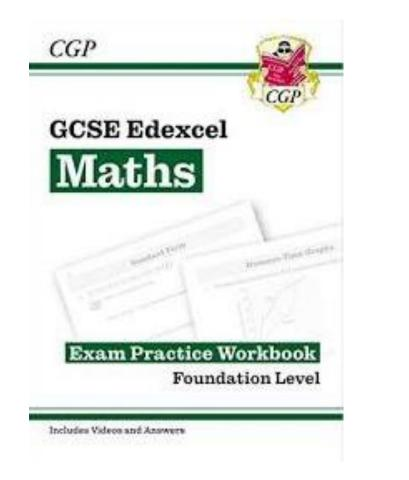


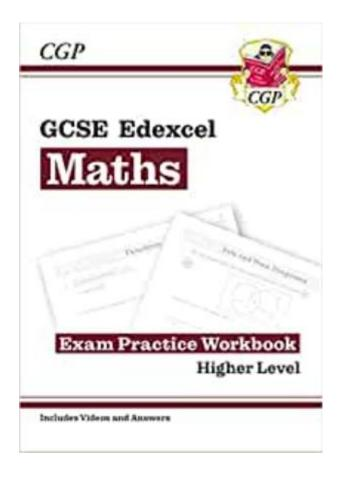




LIAN









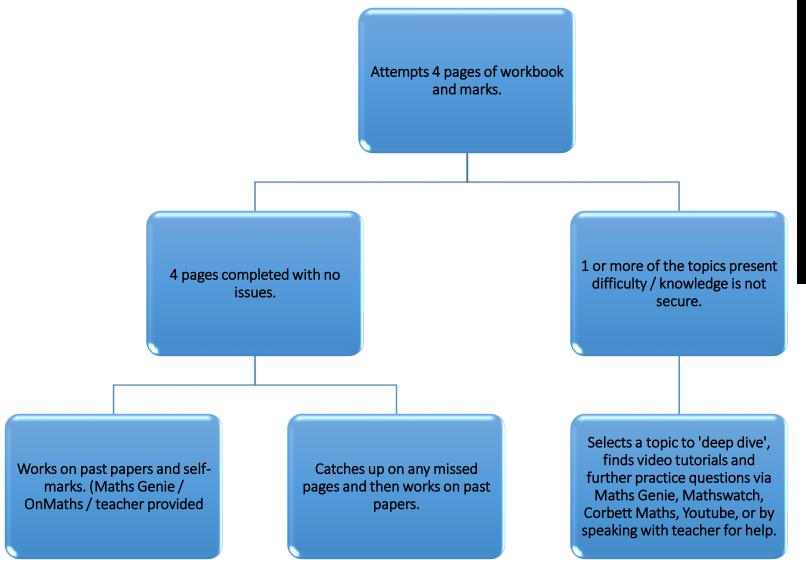
#### Y11 Revision Homework Schedule 24-25.xlsx

07/10/2024	probability experiments	94	tree diagrams	97	pythagoras	85 trigonometry	86
14/10/2024	quadratic formula	24	cumulative frequency	105	similar shapes	72 iterative methods	32
21/10/2024 (HT)	Practice paper 1	111					
04/11/2024	Mock Revision - Maths Genie/OnMaths						
11/11/2024							
18/11/2024	Sine and Cosine Rules	87	direct and inverse proportion	54	manipulating surds	18 pressure	63
25/11/2024	functions	37	standard form	12	quadratic graph	40 density	62
02/12/2024	polygons	66	Histograms	107	transaformations	73 circle geometry	68
09/12/2024	mean median mode range	102	box plots	104	sets and venn diagrams	99 grouped frequency tables	103
Christmas Homework	Independent Revision - Maths Genie/OnMaths						
Christmas Homework							
Christmas Homework							
06/01/2025	Histograms	107	real life graphs	47	plans and elevations (projection	81 enlargements	80
13/01/2025	perimeter and area	75	geometry	64	solving equations	19 LCM HCF	5
20/01/2025	3D pythagoras and trigonometry	89	3D pythagoras and trigonometry	89	3d shapes surface area volume	77 fractions	6
27/01/2025	loci and construction	82	distance time graph	48	gradient of curve	50 proof	36
03/02/2025	algebraic fractions	26	velocity time graph	49	graph transformation	45 compound growth and decay	59
10/02/2025	congruent shapes	71	bearings	84	powers and roots	15	
17/02/2025 (HT)	Practice paper 2	124	ł				
24/02/2025	Mock Revision - Maths Genie/OnMaths						



\*\*\*

#### A typical week of maths revision:



IS NOT A SPECTATOR SP THE ONLY WAY **TO LEARN MATH** IS TO DO MATH



#### **GCSE** Revision

Resources

**Q** Search for topics...

 $\overline{}$ 

#### Grade 1

Videos	Exam Questions	Exam Questions Booklet	Solutions
Addition and Subtraction	Exam Questions	Addition and Subtraction	<u>Solutions</u>
Multiplication and Division	Exam Questions	Multiplication and Division	<u>Solutions</u>
Time	Exam Questions	Time	<u>Solutions</u>
Writing, Simplifying and Ordering Fractions	Exam Questions	Writing, Simplifying and Ordering Fractions	<u>Solutions</u>
<u>Place Value</u>	Exam Questions	Place Value	<u>Solutions</u>
Rounding	Exam Questions	Rounding	<u>Solutions</u>
Negative Numbers	Exam Questions	Negative Numbers	<u>Solutions</u>
Powers and Roots	Exam Questions	Powers and Roots	<u>Solutions</u>
BIDMAS	Exam Questions	The Order of Operations	<u>Solutions</u>
Factors and Multiples	Exam Questions	Factors, Multiples and Primes	<u>Solutions</u>





1aths Genie	GCSE Revision	GCSE Papers 🗸	A Level Revision	A Level Papers 🔻	KS2 Revision	Resources
	Pearso	Edexcel Exam Papers OCR Exam Papers AQA Exam Papers	Jexcel	GCSE EX		<b>ORS</b> I of working in the answers given.
				Grade Boundari	es	

#### Foundation GCSE Exam Papers

Paper	Answers
November 2021 Paper 1	MS Ans ►
November 2021 Paper 2	MS Ans ►
November 2021 Paper 3	MS Ans ►
2020 Paper 1	MS Ans ►
2020 Paper 2	MS Ans ►
2020 Paper 3	MS Ans ►
November 2019 Paper 1	MS Ans





### Year 11 – Science information



- What's on the exam?
- Required practicals
- Physics equations
- How to revise science
- Where to find information





### What's on the 6 exams?

```
Biology
```

```
Paper 1 (1-4) Paper 2 (5-7)
```

Chemistry

```
Paper 1 (1-5) Paper 2 (6-10)
```

Physics

Paper 1 (1-4) Paper 2 (5-7 or 5-8) P8 only for Separate Science





### How is your grade calculated?

Combined Science (AQA Trilogy)

Separate Science

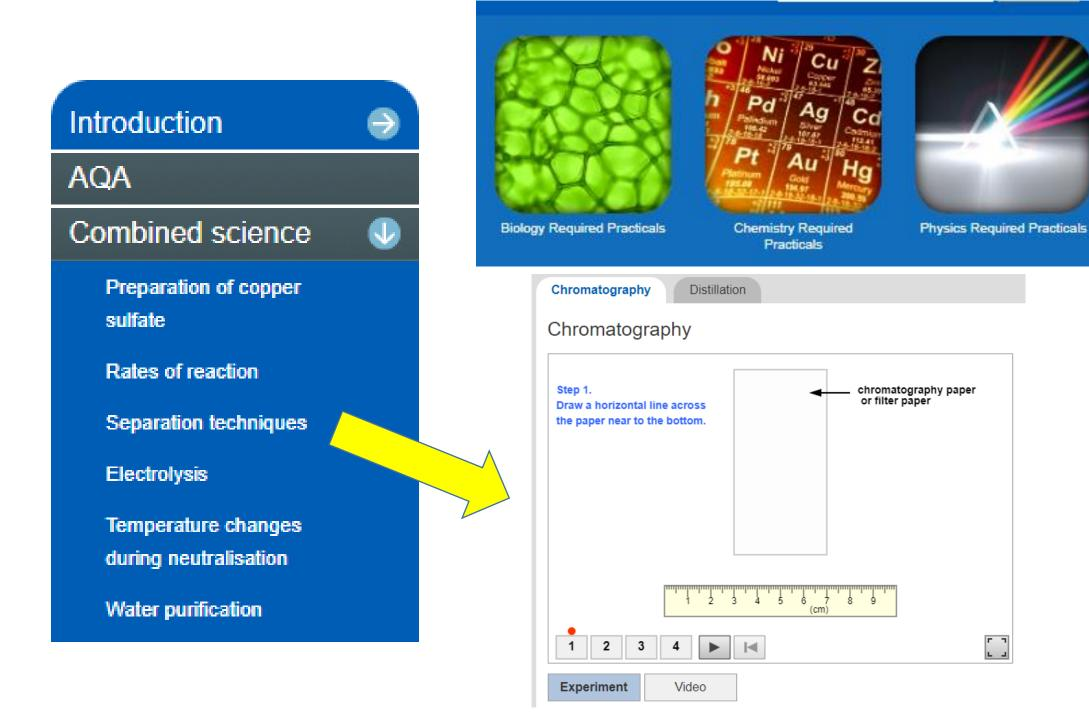
- 6 papers
- 1hr 15mins each
- 70 marks per paper
- Your score out of 420 will determine your grades

- 2 papers per science
- 1hr 45 mins each
- 100 marks per paper
- Your score out of 200 will determine each of your 3 grades



### Required practicals

- Students can practice these using the simulation software (Focus Learning)
- <u>http://www.focuselearning.co.uk/u/4520/pEDFBgoArrsDglviBcAhlwo</u> <u>ChiBflmzAk</u>
- There are a small number that will be included in each paper
- Students may be asked to describe the method, how to analyse the data or where mistake might have occurred amongst other points, so they really need to know them very well





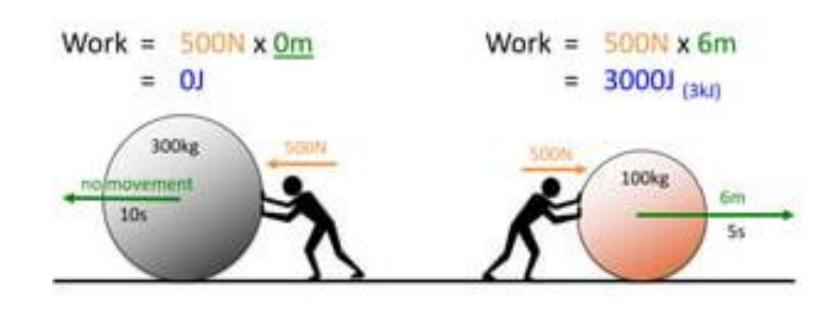
# How to revise science – make it active and break it down!

- There are a lot of facts to remember for the science papers
- Flashcards are a good place to start
- Key idea or word on one side definition on the other
- Keep testing yourself or ask someone else to test you (even better)
- Students then need to put the knowledge into action this should be done by completing past paper questions which are available on Teams
- The papers cover a huge breadth of content make sure you have done a little bit of everything!



### Physics equations

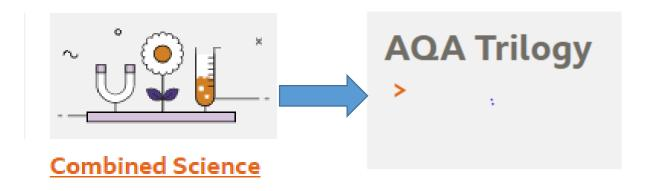
- Need to be learnt!
- Plenty of resources on Teams
- Focus learning
- Equations test





### Where to go to for more help

- Seneca <u>https://senecalearning.com/en-GB/</u>
- <u>GCSE Revision Help and Study Tools 146,780 GCSE resources</u> (getrevising.co.uk)
- Purchase a CGP revision guide & workbook– available for all pathways
- BBC bitesize Separate science (biology, chemistry, physics single science)




### Languages

Students have been set a homework assignment on Teams with information on how best to revise for the four exams: Speaking Writing Reading Listening

Please encourage students to revise little and often, this is the best way to gain confidence in a language!



### Year 11 Mock Preparation Evening: Supporting your Child through Revision and GCSEs





She's always got an excuse – I don't know what to believe.

I don't understand these grades – what do they mean?

He's always panicking, but when I try to help it ends in an argument!

There are a million websites to help, but how do you know which are any good?

I didn't even do GCSEs,

how do I help?



Witchford Village College




#### How the new grades compare with the old ones

Old grades	New grades
A*	9 8
А	7
В	6 5 STRONG PASS
С	4 STANDARD PASS
D	3
E	2
F	2
G	1
U	U





## Partnership





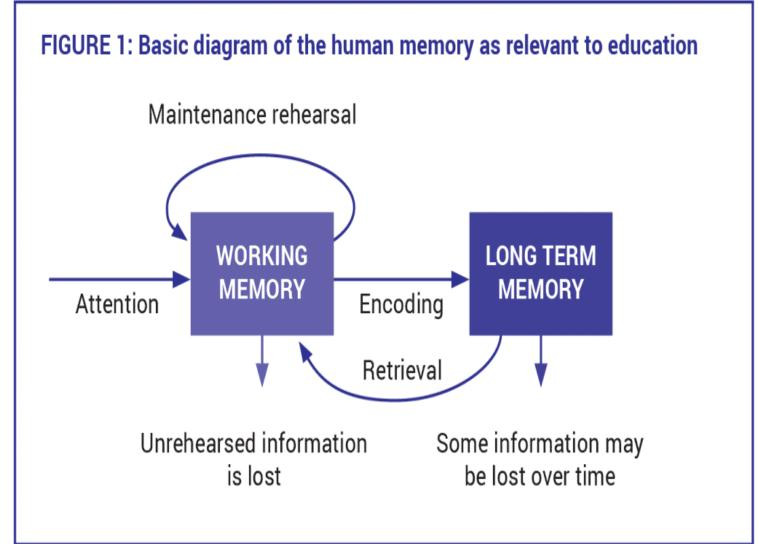


# Make studying active

Notebooks **Folders Post-it Notes Study guides** A quiet, tidy area to study











### • **Revise** – Make notes in your preferred learning style

 Repeat – Go through everything again, concentrating on what you still don't understand

 Review – Every week, spend some time going through everything you've done in the past week





### **Planning Revision**

Devi	P1	P2	P3	P4	4:00 -	5:00 - 6:00	6:00 -	7:30 -	8:30 -	9:00 -
Day	8:50 - 10:30	10:55 – 12:35	1:05 – 2:45	3:00 - 4:00 (revision/Interv ention)	5:00 Travelling home and downtime		7:30 Homework	8:00 Revision	9:00 Revision	10:00
Monday					Break	Free time	Maths English	Biology	Geography	Relax
Tuesday	Sc	ho	0	English	Break	Free time	Chemistry History	Maths	English	Relax
Wednesday	Г			Geography	Break	Free time	Physics Biology	History	Chemistry	Relax
Thursday	L	Ja	Y		Break	Free time	Art Geography	English	Art	Relax
Friday					Break	Free time	English	Physics	Option	Relax
Saturday	Lay-in	Football	Science	English	Break	Free time	Free time	Free time	Free time	Relax
Sunday	Lay-in	Football	History	Maths	Break	Geography	Art	Relax	Relax	Relax





### Planning Revision

Day	P1 8:50 - 10:30	P2 10:55 – 12:35	P3 1:05 – 2:45	P4 3:00 - 4:00 (revision/Interv ention)	4:00 – 5:00 Travelling home and downtime	5:00 - 6:00	6:00 – 7:30 Homework	7:30 — 8:00 Revision	8:30 — 9:00 Revision	9:00 – 10:00
Monday										
Tuesday	Sc	hc	ol							
/ednesday										
Thursday	L	yay	/							
Friday										
Saturday										
Sunday										







		•••
	Yrlo	
Year 11	Homework & Revision	

### Yrl0

Yr10 Homework & Revi... ... Class Notebook Assignments Grades Insights Channels General Art BTEC PE 16 hidden channels >

#### Yr10 Homework & Revision

**Computer Science** Dance Drama English Film French Geography Health and Social Care History Maths - Foundation Maths - Higher Music PE GSCE Photography Science Spanish

### Pre-exam Routine

•Go straight to the gym on arrival to school

- •There will be a seating plan on the wall
- •At 8.50 /12.50 you will be allowed in to your respective room row by row.
- The Hub
- IT1 for the pupils requiring computers
- IT2 for pupils' bags.
- Exam Room 1 for those who need to be in a separate room plus a few extra timers.
- Exam Room 2 and 3 for pupils who have readers The Tub



### Lessons Learnt?

- Revise this cannot be avoided, so don't delay
- Take these seriously they will go towards the grades submitted to post 16 applications
- Enter the exam hall in the right state of mind calm and collected
- Listen you will receiving a briefing from Heads of Department with important information
- Enter the gym in the right state of mind calm and collected
- Do not panic this really is wasted energy
- Have your equipment ready you know what you need so take responsibility
- Trust us to support you missed exams or any issue can be sorted if you make us aware? We make the biggest difference if we work together



# Questions